



The Anchor Wall Wash Linear is versatile outdoor lighting fixture that combines efficiency and aesthetics, illuminating outdoor space with precision while enhancing architectural features and creating captivating wall wash effects. Its durable construction and weather resistance make it suitable for range of applications, from building facades and landscape to walkways and plazas, providing a versatile light solution for trasnforming outdoor environment into visually stunning space.

FEATURES

- Multiple lengths available
- Powder coated aluminum body
- 9 watt per foot
- ETL listed
- Universal Voltage
- 5 Year warranty

SPECIFICATIONS

Color Temperature Length Optics Power Consumption Dimming Housing Material Lens Material Input Voltage 2700K, 3000K, 4000K, 5000K, 6000K 1FT, 2FT, 3FT,4FT 13°, 25°, 35°, 50°, 15°x40° 9W/FT 0-10V, DALI, ON/OFF 6063 high density extruded aluminum alloy Optical grade PMMA 100-277V

Cover	Silk screen tempered glass
Surface Finishing	Power Coat
Color Rendering	CRI 80
Delivered Output	100LM/W
Storage Temperature	-30°C to 60°C
Operating Temperatu	re -10°C to 50°C
Ingress Protection Rat	ing IP66
Certification	ETL



PREPARED BY:



ARK ANCHOR WALL WASHER TERRAIN SERIES

ORDERING GUIDE

ARK		UNV		Example: ARK	-1-27K-010-13-AG			
Model	Length	ССТ	Voltage	Dimming	Optics	Finish		
ARK	 1 FT 2 FT 3 FT 4 4FT 	 27 2700K 30 3000K 35 3500K 40 4000K 50 5000K 60 6000K 	100-277V	0-10 0-10V DI Dali OF ON/OFF	 13 Degree 25 Degree 35 Degree 50 50 Degree WW 15x40 Wall Wash 	 CG Gray (Power Coat) BK Black (Power Coat) WT White (Power Coat) 		
*This is made to order item, please contact for lead time								

OPTICS AND MOUNTING ORDERING GUIDE

ARK	Example: ARK-AAGL-1
Model	Description
ARK-AAGL - (1FT, 2FT, 3FT, 4FT)	Asymmetric anti-glare louver
ARK-SAGL - (1FT, 2FT, 3FT, 4FT)	Symmetric anti-glare louver
ARK-MA	180° Adjustable mounting
ARK-MB	180 [°] Adjustable mounting (11mm)
ARK-ML	180 [°] Adjustable mounting (L shape)
ARK-MSL	Adjustble landscape lighting mount
ARK-MWA	Adjustable wall mount bracket (150mm - 230mm)
ARK-MWB	Adjustable wall mount bracket (355mm - 560mm)

*This is made to order item, please contact for lead time

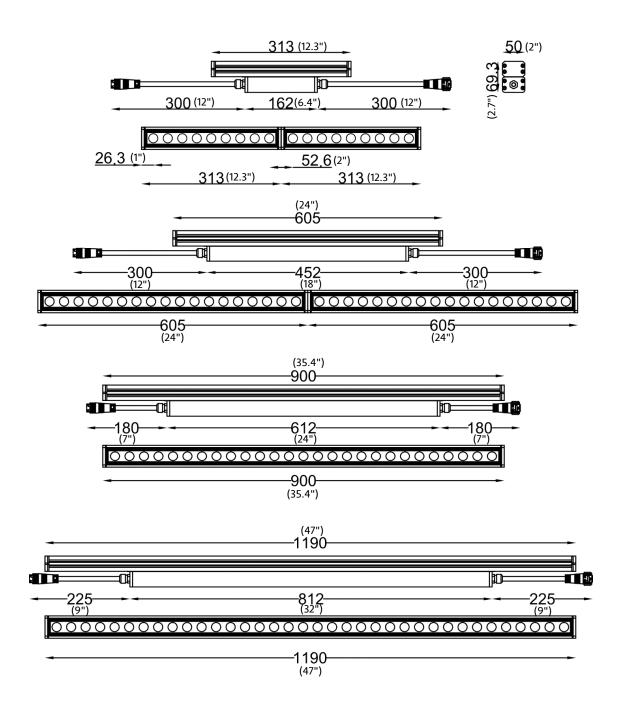
WIRING ACCESSORY ORDERING GUIDE

ARKP	Example: ARKP-PL-1		
Model	Description	Model	Description
ARK-PL-1	Power Lead - 11.8in	ARK-PLDL-1	Power and signal data lead combined - 11.8in
ARK-PL-6	Power Lead - 78.7in	ARK-PLDL-6	Power and signal data lead combined - 78.7in
ARK-PL-20	Power Lead - 236.2in	ARK-PLDL-20	Power and signal data lead combined - 236.2in
ARK-PL-50	Power Lead - 590.5in	ARK-PLDL-50	Power and signal data lead combined - 590.5in
ARK-PE-1	Coupling power extension - 11.8in	ARK-PEDL-1	Power and data combined extension - 11.8in
ARK-PE-2	Coupling power extension - 23.6in	ARK-PEDL-2	Power and data combined extension - 23.6in
ARK-PE-6	Coupling power extension - 71in	ARK-PEDL-6	Power and data combined extension - 71in
ARK-DL-1	Data lead - 11.8in	ARK-LJ-T	Leading T-Joint
ARK-DL-6	Data lead - 78.7in	ARK-PL	Coupling with power for home run (power injector)
ARK-DL-20	Data lead - 236.2in	ARK-EC	End cap for power loop out
ARK-DL-50	Data lead - 590.5in	ARK-EC-D	End cap for power loop out
			1

*This is made to order item, please contact for lead time



DIMENSIONS





CABLE CONDUCTOR SPECIFICATIONS

The core in the power and data cable are colored according to the following table:

Cable	Function	Core (US)	Wire Size	Wire Size
Power lead in/	L (live)	Black	16AWG	1.3mm²
Power extension Cable	N (Netural)	White	16AWG	1.3mm²
Cable	GND (Earth)	Green	16AWG	1.3mm²
	DIM+	Purple	20AWG	0.5mm²
Data lead in	DIM-	Pink	20AWG	0.5mm²
	N/A	Yellow	20AWG	0.5mm²
	L (live)	Black	16AWG	1.3mm ²
Power and Data	N (Netural)	White	16AWG	1.3mm²
lead in/	GND (Earth)	Green	16AWG	1.3mm²
Power data extension cable	DIM+	Purple	22AWG	0.3mm²
	DIM-	Pink	22AWG	0.3mm²
	N/A	Yellow	22AWG	0.3mm ²

The maximum number of connected fixtures in a daisy chain:

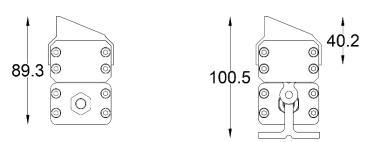
Power/ft	Region	Main Voltage	Cable Max. power	Max. no. of 4ft fixtures can be clusted
9W	US	120V	1020W	28 nos.



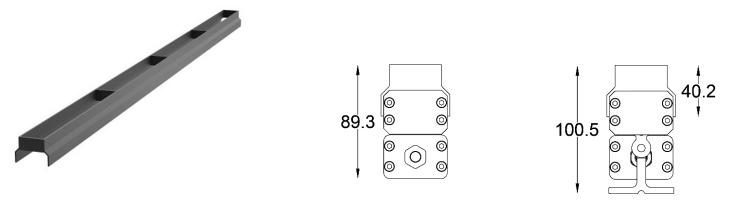
ANTI-GLARE ACCESSORIES



Height with and without mounting bracket



Asymmetric anti-glare louver ARK-AAGL



Symmetric anti-glare louver

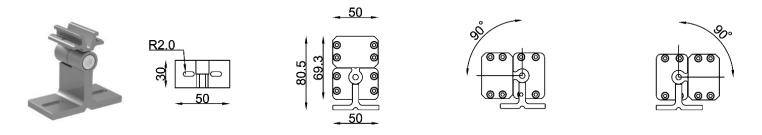
ARK-SAGL

PREPARED BY:

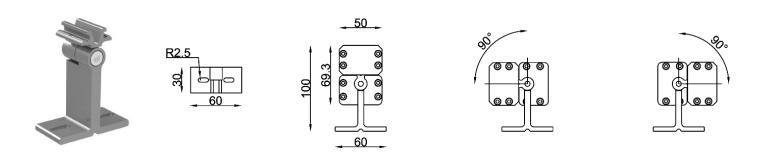


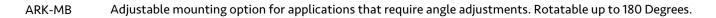
ARK ANCHOR WALL WASHER TERRAIN SERIES

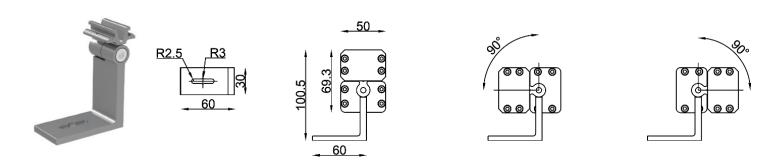
MOUNTING ACCESSORIES



ARK-MA Adjustable mounting option for applications that require angle adjustments. Rotatable up to 180 Degrees.

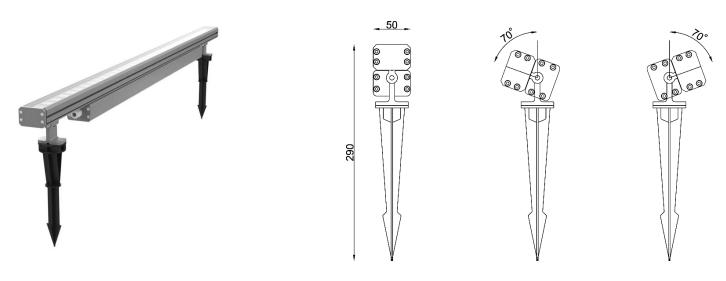






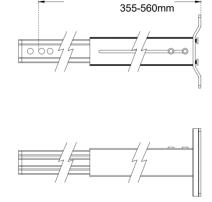
ARK-ML L-shape adjustable mounting option for applications that require angle adjustments. Rotatable up to 180 Degrees.



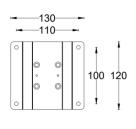


ARK-MSL Adjustable mounting option for landscape lighting application





150-230mm



Adjustable Wall Mount Bracket with extendable arm

ARK-MWA 150mm - 230mm ARK-MWB 355mm - 560mm



WIRING GUIDE FOR ON/OFF

Power



Product Image	Model	Length	Description	Cable	e End	Conductor Size
	ARK-PL-1	11.8				
	ARK-PL-6	78.7	Power Lead	Female	Bare	3x16AWG
5	ARK-PL-20	236.2	(ON/OFF)		Wire	
A	ARK-PL-50	590.5				

Coupling for Daisy Chain



	Product Image	Model	Length	Description	Cable End		Conductor Size
_	1	ARK-PE-1	11.8				
		ARK-PE-2	23.6	Power Extension (ON/OFF)	Female	Male	3x16AWG
_		ARK-PE-6	71				
_		ARK-EC		ON/OFF			


PREPARED BY:

ARK ANCHOR WALL WASHER TERRAIN SERIES

WIRING GUIDE FOR 0-10V/DALI

Leading wiring option one: (0-10V / Dali)

Description: Leading T joint with power and data leading cables



Product Image	Model	Length	Description	Cable End		Conductor Size
4	ARK-PL-1	11.8		Female		
	ARK-PL-6	78.7	Power Lead		Bare	3x16AWG
	ARK-PL-20	236.2	(ON/OFF)		Wire	
	ARK-PL-50	590.5	1			
/	ARK-DL-1	11.8	Data Lead (0-10V, DALI)	Female	Bare Wire	3x16AWG + 3x22AWG
	ARK-DL-6	78.7				
7	ARK-DL-20	236.2				
A	ARK-DL-50	590.5				
	ARK-LJ-T		Leading T-Joint (0-10V, DALI)			



Product Image	Model	Length	Description	Cable End		Conductor Size
1	ARK-PLDL-1	11.8				
	ARK-PLDL-6	78.7	Power & Signal Data Lead	Female	Bare	3x16AWG +
[ARK-PLDL-20	236.2	(0-10V, DALI)		Wire	3x22AWG
	ARK-PLDL-50	590.5	Combined			

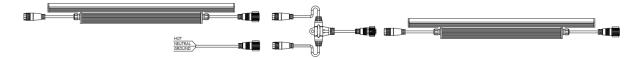


COUPLING FOR DAISY CHAIN



Power injection one:

Description: Power injection with power leading cable



Product Image	Model	Length	Description	Cable End		Conductor Size
1	ARK-PEDL-1	11.8	Power and Data			
٦	ARK-PEDL-2	23.6	Combined extension	Female	Male	3x16AWG + 3x22AWG
	ARK-PEDL-6	71	(0-10V, DALI)			
	ARK-PL		Power Injector (0-10V, DALI)			
	ARK-EC-D		End cap for Power loop out (0-10V, DALI)			