PROJECT: PREPARED BY: TYPE:



FLORA 15 COB IN-GROUND

TERRAIN SERIES



FEATURES

• Stainless Steel Finish

• Multiple Color Temperature Avaiable

• COB Len Optics

• IK08 Rating

SPECIFICATIONS

Wattage	9W	LED	CREE COB LED
Input Voltage	DC24V	Housing	Soild Passivated Aluminum CNC machined
CCT	2700K/3000K/4000K/6000K	Trim	Stainless steel
CRI	80+	Cut Out	3"
Beam Angle	10°/15°/ 28°	Driver	Built-in high voltage constant current driver
Dimming	Non-Dimmable	Accessories	Mounting sleeve/ Honeycomb
IP Rating	IP67	Warranty	3 Years
IK Rating	IK08	Certification	CE, RoHS

ORDERING GUIDE

F15 - _____ - **____ Example: F15-9-27-10-ST**

Model	Wattage	Lumen	Dimension	Color Temp.		Beam Angle		Finish		Optional Accessories
F15	9 9W	750LM	3.1" D x 3" H	27	2700K	10	10°	ST	Stainless Steel	Installation Sleeve
				30	3000K	15	15°			Honeycomb
				40	4000K	28	28°			(Included with fixture)
				60 600	6000K					,







PROJECT: PREPARED BY: TYPE:

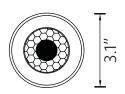


FLORA 15 COB IN-GROUND

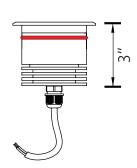
TERRAIN SERIES

DIMENSIONS

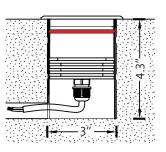
9W



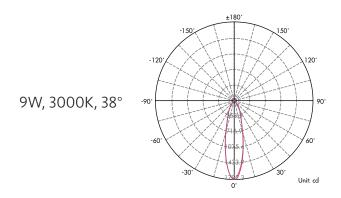




With Installation sleeve



LIGHT DISTRIBUTION CURVE



REVISION DATE 7/18/2024 TELEPHONE: 212.931.1230 SUPPORT@RAYHIL.COM WWW.RAYHIL.COM



FLORA 15 COB IN-GROUND

TERRAIN SERIES

NON-DIMMABLE DRIVERS



ModelLB55504Wattage60WDimensions7.4" x 3.6" x 1.02"TemperatureIP20DimmingNon-Dimmable



Model LB55450
Wattage 120W
Dimensions 8.66" x 3.6" x 1.61"
Temperature IP20
Dimming Non-Dimmable



Model LB55451
Wattage 200W
Dimensions 10.23" x 4.05" x 1.81"
Temperature IP20
Dimming Non-Dimmable

*Flora Landscape Light Fixture are not compatible with Dimmable Drivers

REVISION DATE 7/18/2024 TELEPHONE: 212.931.1230 SUPPORT@RAYHIL.COM WWW.RAYHIL.COM